
RESEARCH

BMC Public Health



Antimicrobial stewardship implementation before and during the COVID-19 pandemic in the acute care settings: a systematic review

Rasha Abdelsalam Elshenawy^{*}, Nkiruka Umaru, Amal Bandar Alharbi and Zoe Aslanpour

Abstract

Introduction Antibiotics are widely administered for various indications, leading to increased antimicrobial resistance (AMR) in acute care hospitals. Since the onset of the COVID-19 pandemic, Antimicrobial Stewardship (AMS) effective strategies should be used to maintain the rational use of antibiotics and decrease the threat of Antimicrobial Resistance (AMR).

Aim This systematic literature review aims to investigate the AMS intervention Before-the-pandemic (BP) and During-the-pandemic (DP) from the literature.

Design and setting Systematic literature review of primary studies on AMS implementation in acute care settings.

Methods Relevant studies published between 2000 and March 2021 were obtained from Medline (via PubMed), OVID, CINAHL, International Pharmaceutical Abstracts, Psych Info, Scopus, Web of Science, Cochrane Library, Open-Grey, and Google Scholar, using a comprehensive list of search terms. Public Health England (PHE) toolkit was agreed upon as a gold standard for the AMS implementation.

Results There were 8763 articles retrieved from the databases. Out of these, 13 full-text articles met the inclusion criteria for the review. The AMS implementation was identified in the included studies into AMS strategies (Core strategies & Supplemental strategies), and AMS measures BP and DP.

Conclusion This Systematic literature review summarises AMS implementation strategies and measures all over the previous 20 years of research. There are many lessons learnt from COVID-19 pandemic. The proper selection of the AMS implementation strategies and measures appeared to be effective in maintaining the appropriate use of antibiotics and decreasing the AMR threat, especially during the COVID-19 pandemic. Further studies are required to provide empirical data to evaluate the AMS implementation and identify which of these strategies and measures were effective BP and DP. In order to be prepared for any emergency/crisis or future pandemics.

Keywords Antimicrobial stewardship strategies, Antimicrobial stewardship measures, Antimicrobial resistance, Coronavirus, COVID-19 pandemic, Acute care settings

*Correspondence: Rasha Abdelsalam Elshenawy R.a.elshenawy@herts.ac.uk Department of Clinical, Pharmaceutical and Biological Sciences, University of Hertfordshire School of Life and Medical Sciences, Hatfield AL10 9AB, UK

Introduction

Sir Alexander Fleming mentioned the concept of Antimicrobial Resistance (AMR) during his Nobel Prize lecture [1]. The rise in multi-drug-resistant infections threatens global health through significant morbidity, mortality, and economic loss. Following the O'Neill review and findings in 2016, the number of deaths



© The Author(s) 2023. **Open Access** This article is licensed under a Creative Commons Attribution 4.0 International License, which permits use, sharing, adaptation, distribution and reproduction in any medium or format, as long as you give appropriate credit to the original author(s) and the source, provide a link to the Creative Commons licence, and indicate if changes were made. The images or other third party material in this article are included in the article's Creative Commons licence, unless indicated otherwise in a credit line to the material. If material is not included in the article's Creative Commons licence and your intended use is not permitted by statutory regulation or exceeds the permitted use, you will need to obtain permission directly from the copyright holder. To view a copy of this licence, visit http://creativecommons.org/licenses/by/4.0/. The Creative Commons Public Domain Dedication waiver (http://creativecommons.org/publicdomain/zero/1.0/) applies to the data made available in this article, unless otherwise stated in a credit line to the data.

from AMR infections was estimated to reach 10 million annually due to the AMR crisis [2]. AMR is a silent pandemic and one of the biggest threats to global health [3]. In 2019, it was estimated that more than 1.2 million people died worldwide from AMR [4].

Public Health England (PHE) has also emphasised the need for AMS implementation to maintain the appropriate use of antibiotics [5]. Antimicrobial Stewardship (AMS) is a coherent set of actions that promotes the effective use of antibiotics. It aims to maintain the optimal selection, dosage, route, and duration of antibiotic treatment [6]. For more definitions of Antimicrobial Stewardship, see Supplementary Table S1. Many AMS strategies are used to maintain the judicious use of antibiotics and educate prescribers. Furthermore, the AMS implementation should be measured in order to evaluate the outcomes of AMS implementation [7, 8].

The outbreak of infection caused by the severe acute respiratory syndrome coronavirus-2 (SARS-CoV-2; COVID-19) from Wuhan, China, in December 2019 escalated rapidly to become a global pandemic [9]. In June 2022, the global estimate for people who tested positive for COVID-19 was approximately 544 million. Additionally, the estimated number of total deaths is 6 million, 10% of the worldwide deaths of 60 million [10]. Recent evidence suggests that, as a consequence of the COVID-19 pandemic, increasing numbers of patients admitted to hospitals have been prescribed empirical antimicrobial therapy, which may not always be appropriate, potentially increasing the number of resistant infections globally [11, 12]. While consideration for AMR and AMS focused on supporting the selection of optimal empirical therapies and appropriate de-escalation or discontinuation of antimicrobials when bacterial co-infection is present or absent is essential [13].

Indeed, results from one of the previously published systematic reviews suggested that co-infection prevalence with resistant bacterial organisms was 24%. Sadly, of the 1959 unique isolates identified within the included studies, 569 (29%) were deemed resistant [11]. Another systematic review and meta-analysis also found an overall high antimicrobial consumption among COVID-19 patients [14]. However, the AMS intervention during the COVID-19 pandemic within a systematic review has not been published to date. A critical knowledge gap exists regarding the AMS implementation strategies DP in acute care settings. This systematic review addressed the research question: "What are the AMS implementation strategies and measures?" The objectives were to (1) review AMS before and during the COVID-19 pandemic; (2) assess the acute care settings and geography; (3) document AMS strategies and measures if available, and (4) estimate the proportion of each strategy and measures reported in the literature.

Materials and methods

Registration

Prior to the initial search, the review was registered at PROSPERO (registration number CRD42021242388) [15]. The scope of the review was defined by applying the acronym PICOS (Population, Intervention, Comparison, Outcome, Setting), as shown in Table 1. A systematic search of databases was conducted using the following keywords and their synonyms (for more details, see Supplementary Tables S2 and S3). After this, follow the Preferred Reporting Items for Systematic Reviews (PRISMA) guidelines for reporting. The PRISMA 2020 was drawn up and approved by the research team before the commencement of the systematic review [16]. The plan was employed as a guidance document to systematically review relevant primary studies published between 2000 and 2021. It described the review's scope, intended purpose, and methodological and analytical approach. Ethical approval was not required before the commencement of the review as the use of patients' identifiable data was not intended.

Eligibility screening

The articles retrieved from the databases were exported into CSV and Excel sheets for screening and identification of the eligible articles by RAE. Titles and abstracts were screened for relevance; duplicates were removed, followed by a screening of the complete articles for possible inclusion by one reviewer (RAE). Another reviewer (ZA) independently reviewed the titles, abstracts, and full studies, confirmed the relevance of studies in meeting the inclusion criteria and excluded studies deemed irrelevant. Three reviewers (ZOA and NU) screened the first 60 records to establish the quality of screening at this stage and ascertain that the level of agreement and discrepancies were addressed through mutual consensus among the reviewers. Additional suggestions and amendments to the search teams and relevant keywords were made. There was complete agreement on the relevance of selected studies by RAE, ZA and NU.

Inclusion criteria

Selected studies were assessed against the following inclusion criteria: (i) Peer-reviewed English articles; (ii) Population of patients prescribed antibiotics aged 18 years and over; (iii) Studies describing the AMS intervention in acute care settings; (iv) Outcomes of AMS strategies, measures, metrics before and during the COVID-19 pandemic; (v) Primary studies; and (vi) Published between 2000 and 2021. The included study designs were observational (retrospective

Table 1 Inclusion and exclusion criteria

	Inclusion criteria	Exclusion criteria
Participants	Studies targeting the public/patients' use of antibiotics Healthcare Professionals (HCPs) who are responsible for prescrib- ing, dispensing, or administering antibiotics (doctors, pharmacists)	Non-HCPs (patient family or community or nursing or long-term care patients)
Intervention	Studies describe an intervention to improve antibiotic prescribing or AMS or any other intervention as the use of the parenteral-to- oral switch and the duration of IV and oral antibiotics	Studies that do not describe an AMS intervention
Comparison	Comparison with a control group/a group that carried out usual care without an AMS intervention; comparison between two or more AMS interventions	
Context	Interventions carried out in adult inpatient settings in acute care hospitals	Interventions carried out in nursing homes, care homes or long- term healthcare facilities; community settings; paediatric setting/ hospital; and animals/ veterinary practice
Outcomes	Primary outcomes: reviewing the AMS implementation before and during the COVID-19 pandemic	
	Secondary outcomes: other AMS measures, metrics, and quality improvement before and during the COVID-19 pandemic	
Study design	Randomized Controlled Trials (RCTs), non-randomized trials, Con- trolled Before-After (CBA) studies, interrupted time series designs, case–control and cohort studies, cross-sectional studies, and qualitative studies	Literature reviews, systematic reviews, meta-analyses, single case studies, case reports, and conference abstracts

(a) HCPs Healthcare Professionals, AMS Antimicrobial Stewardship, COVID-19 Coronavirus

(b) RCTs Randomized Controlled Trials, CBA Controlled Before-After

or prospective case-control, case series non-interventional, cross-sectional, cohort) and interventional (quasi-experimental, randomised controlled trials) studies (Table 1).

Exclusion criteria

Any study that did not fulfil the criteria for inclusion, studies unrelated to review objectives, abstract-only papers, non-human subject studies, literature and systematic review studies were excluded from this study.

Data sources and search methods

An electronic search of International Pharmaceutical Abstracts, MEDLINE (via PubMed), CINAHL, PsychINFO, SCOPUS, Cochrane Library, Web of Science and Google Scholar [17]. Choices of databases to be searched were based on insights from the method's section-related reviews. The search was restricted to articles published from January 2000 to March 2021 (For more details, see Supplementary Table S3). The AMS strategies and metrics identified within the MEDLINE database through the MeSH term "antimicrobial stewardship" was employed as search terms for AMS intervention. Antibiotic use before and during the COVID-19 pandemic was employed as the search term. Settings were specified as acute care settings, AND/OR were used to combine search terms (Table 2). The "snowballing" strategy, going through the reference list of all included studies to obtain further relevant studies, was also employed.

Quality assessment of included studies

The latest version of the Mixed Method Appraisal Tool (MMAT) was used to evaluate the quality of the included studies. Version 2018 of the MMAT was subject to content validity and usefulness [18]. Following a

Table 2	The systematic	literature revi	ew of search	strategies

Search Strategy	Strategy
1. Antimicrobial resistance OR antibiotic management OR acute care settings OR hospitals	nicrobial resistance OR antibiotic management OR acute care settings OR hospitals

^{2.} Antimicrobial stewardship OR antimicrobial utilisation OR antimicrobial use OR antimicrobial stewardship strategies OR antibiotic metrics OR antimicrobial stewardship intervention OR antimicrobial stewardship outcomes OR antibiotic use

4.1 AND 2 AND 3

(a) COVID-19 Coronavirus

(b) SARS CoV2 Severe Acute Respiratory Syndrome Coronavirus 2

^{3.} COVID19 OR coronavirus OR SARS CoV2 OR severe acute respiratory infection OR pandemic

^{5.} Limit 18-65 to yr.='2000-2021'= lang: 'English'

literature search of the databases and eligibility screening, the final included studies were independently reviewed to ensure the quality assessment's accuracy, validity and reliability. The three authors (RAE, NA and ZA) critically appraised all the included studies independently, and then the results were discussed (for more details about the quality of studies, see Supplementary Table S4).

Data extraction and analysis/synthesis

Data extraction forms were created by the primary reviewer (RAE). It included the author's last name, year of study, country, study design, the AMS intervention strategies, AMS outcome measures, and quality of study analysis (Supplementary Figure S1). Three studies were initially piloted to test the form. RAE extracted the data from these three studies into the data extraction tool, and any discrepancies in the extracted data were discussed with the other authors. Data obtained were grouped and summarised using narrative synthesis into two groups: BP and DP (Table 3). RAE extracted the data for the included studies. In order to maintain the reliability and validity of the data extraction, another author (ABA) independently extracted the data from the included studies into data extraction form. Discrepancies in the extracted data were documented and resolved by discussion or adjudication with a third author (ZA). Meta-analysis could not be performed because of the heterogeneity of the included studies.

The following data were extracted for all included articles (Table 3):

- author of study;
- year of study (before or during the COVID-19 pandemic);
- country of study;
- study design;
- antimicrobial stewardship strategies;
- antimicrobial stewardship metrics/measures and quality improvements;

Results

The search yielded a total of 8,763 Abstracts, which were potentially eligible for inclusion: MEDLINE (n=3,640), all OVID journals (n=44), CINHAL PLUS (n=4,708), PsycINFO (n=10), SCOPUS (n=101), Web of Science (n=12), Cochrane (n=75), and an additional 173 records through Google Scholar. After removing duplicates, 4,566 articles remained for the title and abstract screening. One hundred and one published articles were eligible for full-text screening, of which 79 met the inclusion criteria (Fig. 1). Sixty-six articles were excluded as

they had not fulfilled the inclusion criteria for the following reasons: lack of AMS intervention reported (n=36), inappropriate study settings (n=22), and inappropriate outcomes such as infection control precautions (n=8). The final included studies were 13 (Fig. 1).

The geographical origin of the 13 studies was as follows: United States (n=4) [19, 21, 23, 24], United Kingdom (n=2) [30, 31], India (n=2) [26, 27], Germany (n=1)[22], Netherlands (n=1) [20], Jordan (n=1) [28], Japan (n=1) [25], Greece (n=1) [29]. 10 of 13 (77%) studies were conducted before the pandemic. However, only 3 of 10 (23%) studies were conducted during the COVID-19 pandemic [29-31]. The following study designs were identified: retrospective cohort (n=2) [22, 31], crosssectional (n=6) [19, 23, 25, 28-30], prospective cohort (n=2) [21, 26], Quasi-experimental study (n=2) [24, 27], and 1 Randomized clinical trial [20]. In this review, the PHE toolkit of AMS was used as a gold standard for analysing AMS implementation. AMS strategies were categorised into AMS core & supplemental strategies according to the AMS toolkit into core and supplemental strategies [5]. Additionally, the practical guide for AMS implementation and measures was used in the analysis [8] (Table 3).

AMS strategies before and during the COVID-19 pandemic

Strategies and interventions aimed at improving appropriate prescription of antibiotics in all acute care settings. They are considered an essential part of "antimicrobial stewardship". According to the literature, there are many antimicrobial stewardship tools, interventions and activities (collectively termed "strategies") that can be used to streamline and improve antimicrobial use and educate prescribers [7]. For more details about AMS strategies, see Supplementary Tables S5 and S6. In this systematic literature review, a range of AMS strategies has been classified according to the AMS implementation guidelines of the United States Infectious Disease Society of America (IDSA) and UK Public Health England AMS toolkit into core and supplemental strategies [5, 7].

Before the pandemic, regarding the core strategies, AMS Multidisciplinary Team was found in ten studies [19–28], and Prospective Audit & Feedback strategy was found in nine studies [19, 20, 22–28]. However, Antibiotic Review was noticed in seven studies [19, 21, 23, 24, 26–28]. For AMS supplemental strategies, Formulary Restriction & pre-authorisation was found in seven studies [19, 20, 22–26], Dose Optimisation strategy was found in seven studies [19, 22–24, 26–28], Streamlining/timely de-escalation of therapy strategy was found in five studies [19, 22, 23, 26, 27], Parenteral to oral conversion was found in five studies [19–21, 23, 26], and Guidelines and Clinical were found in six

Study	Country	Study type	AMS strategies	AMS Measures/Metrics
Trivedi (2013) [19]	United States	Cross-sectional study	 - AMS core strategies included formulary restriction, anti- biotic review, automatic stop orders, preauthorisation, and prospective review with feedback - AMS supplemental strategies included education, dose optimisation, dose adjustments, guidelines and clinical pathways, parenteral-to-oral switch, streamlining de-escala- tion, and antimicrobial order forms 	- Outcomes measured included antimicrobial resistance patterns (39%), antimicrobial utilisation (36%), antimicrobial costs (35%), Clostridium Difficile infection rates (32%), adverse effects (22%), 17% reported monitoring DDD and 13% reported monitoring DOT - For a positive trend in outcomes data since the initiation of the ASP including improved antimicrobial use (74%), decreased antimicrobial costs (63%), improved antimicrobial susceptibility patterns (47%), and 38% used computer soft- ware to interface with electronic records facilitated AMS
Kallen (2017) [20]	Netherlands	Randomised clinical trial	 Data extraction and feedback on the overall antibiotic use Point Prevalence Study of the European Centre for Disease Prevention and Control (PPS-ECDC) was conducted to provide feedback on validated Quality Indicators (QIs) for appropriate antibiotic use (PPS-QI), such as IV-to-oral switch projects (43%) and projects focusing on appropriate treat- ment for patients with pneumonia (21%) or the appropriate use of restricted antibiotics (19%) 	Primary outcome The geometric mean LOS was 9.5 days (95% CI 8.9–10.1, N = 4245 patients) at baseline versus 8.7 days (95% CI 8.1–9.2, N = 4195 patients) after intervention while adjusting for dependencies within clusters and potential confounders. After adjusting for the secular trend, the estimated decrease in geometric mean LOS was 0.5 days: 9.5 days (95% CI 8.9–10.1, N = 4245 patients) at baseline versus 9.0 days after intervention (95% CI 8.5–9.6); <i>P</i> < 0.001, N = 4195 patients
				Secondary outcomes DOT per 100 admissions decreased from 1320 (95% Cl 1253–1387, $N=4245$ patients) at baseline to 1185 (95% Cl 1119–1252, $N=4155$ patients) after the intervention ($P < 0.001$). Similar trends were found for days of V antibiotics. A larger decrease was found for restricted DOT per 100 admis- sions ($P < 0.001$). The percentage of patients admitted to the ICU was lower after the intervention (4.8%, $N=201$ patients) compared with a baseline (5.9%, $N=251$ patients)
Tamma (2021) [21]	United States	Prospective study	Implementation webinars of AMS, antibiotic guidelines, antibiotic time-out, clinical rounds, and antibiotic user guides, identify antibiotic safety and adverse events, anti- biotic review, use innovative strategy of the four moments of antibiotic decision-making framework including: make the diagnosis, cultures, and empiric therapy, stop, narrow, change to oral antibiotics and duration	Primary outcome (Unit-Level Antibiotic Use Data): - Comparing January-February with November-December 2018, antibiotic use decreased from 900.7 to 870.4 DOT per 1000 PD ($-$ 30.3 DOTs, 95%CI, $-$ 52.6 to $-$ 8.0 DOT, P =.008) - Fluoroquinolone use decreased from 105.0 to 84.6 DOT per 1000 PD across all units between January-February and November-December ($-$ 20.4 DOT; 95%CI, $-$ 25.4 to $-$ 15.5 DOT; P =.009)
				Secondary outcome (C difficile identification): - The number of hospital-onset C difficile Laboratory-identi- fied events per 10 000 PD across the Safety Program cohort was 6.3 for quarter 1, 5.3 for quarter 2, 6.0 for quarter 3, and 5.1 for quarter 4 in the 2018 calendar year in the participat- ing units. The incidence rate of hospital-onset C difficile Laboratory-identified events decreased from quarter 1 to quarter 4 by 19.5% (95%Cl, – 33.5%to – 2.4%, P=.03)

Study	Country	Study type	AMS strategies	AMS Measures/Metrics
Surat (2021) [22]	Germany	Retrospective study	 - AMS multidisciplinary committee and regular ward rounds - Formulary restriction of specific antibiotics (e.g., tigecycline and colistin) - Creation of selective antibiotic resistogram profiles - Electronic access to antimicrobial prescribing guidelines, and mobile applications - Introduction of both surveillance data on AMR and antibiotic consumption rate - In accordance with the current effective clinical practice guidelines for antimicrobial proph/laxis, the standard proph/lactic regime changed from cefuroxime to cefazolin (depending on the procedure, it may differ) - Further targets involved following antibiotic groups: meropenem, which involved drastic change in hospital's general antibiotic policy 	Primary outcome (The primary endpoint was defined as the total DOT for intrabdominal infections): An overall reduction in the total days on antibiotic therapy (ABT) from a mean of 6.1 days to 48 days ($p = 0.02$) was noted in the antimicrobial stewardship program (ASP) period, decreasing the days of therapy per 100 patient days (DOT/100PD) from 47.0 to 42.2 ($p = 0.035$) Secondary outcome (The secondary endpoints included the appropriateness (indication and documentation) of the postoperative antibiotic therapy (PAT), the empiric selection of antibiotics and the frequency of antibiotic changes): - The rate of patients receiving postoperative antibiotic therapy decreased from 56.8% to 45.2% ($p = 0.02$) in the ASP period - A trend of change in the duration of postoperative antibiotic therapy from 8.1 to 7.2 days ($p = 0.08$) was observed - The individual assessments of postoperative therapy revealed significantly less inappropriate (no indication) post-operative antibiotic therapy, shortened treatment durations (not significant) and an influence on the choice of antibiotics, with the use of more narrow-spectrum antibiotics.
Weston (2012) [23]	United States	Cross-sectional study	 Antibiotic restriction, by using new restriction methods, such as front-end back end, automatic stop orders, ID con- sult required, verbal approval required Antibiotic guidelines and clinical pathways, antimicrobial order forms, streamlining or de-escalation, dose optimisa- tion, parenteral-to-oral switch, and closed formulary 	- Combining the results of both surveys, 31 out of 44 (70%) institutions had formal ASP in place. 13 institutions indicated on either survey that they did not have a formal ASP program. 25/38 institutions who responded to the second survey, had had an existing ASP

Table 3 (continued)				
Study	Country	Study type	AMS strategies	AMS Measures/Metric
Mehta (2014) [24]	United States	Quasi-experimental study	United States Quasi-experimental study Prior authorization and prospective audit with feedback	 The change from prior with feedback was asso in use of the affected ar antimicrobial agents Broad-spectrum anti- required prior authoriza ued to decline in use af ued to decline in use af vith a significant increa
				2

Country	Study type	AMS strategies	AMS Measures/Metrics
United States	Quasi-experimental study	tal study Prior authorization and prospective audit with feedback	- The change from prior authorization to prospective audit with feedback was associated with a significant increase both in use of the affected antimicrobials and in overall use of all antimicrobial agents. Broad-spectrum anti-gram-negative agents that still active in use after the change in ASP area the order continued to decline in use after the change in ASP - The overall change in stewardship approach was associated with a significant increase in hospital LOS - During the pre-intervention period, use of broad-spectrum anti-gram-negative antibiotics was declining at a rate of $-4.00 \text{ DOT/}_{1000-PD}$ per month. However, during the post-intervention period, use increased by 0.80 DOT/}_1000-PD per month, indicating that the change in ASP was associated with a slope change of 480 DOT/}_1000-PD per month ($P \le 0.01$) - After deferme and piperaclilin/tazobactam significantly increased following the transition to prospective audit with feedback by 3.21 DOT/1,000-PD per month ($P = .003$) - Overall use of all systemic antimicrobial agents significantly increased after the intervention but significantly increased after the intervention by $-2.30 \text{ LOT/}_{1000-PD}$ per month. And despite at -1.87 DOT/1,000-PD per month.

Table 3 (continued)				
Study	Country	Study type	AMS strategies	AMS Measures/Metrics
Moriyama, (2021) [25]	napal	cross-sectional study	 Prospective audit and feedback protocol were observed in 23 (59.0%) hospitals when using broad-spectrum antimicrobials Preauthorization was observed in 4 (10.3%) hospitals for using broad-spectrum antimicrobials.—Notification protocols support form was present in 37 (94.9%) for use of broad-spectrum antimicrobials 	- The number of hospitals with preauthorization and notification protocols, respectively, using the investigated antibiotics were as follows: broad-spectrum antimicrobials overall 4 (10.3%) and 37 (94.9%); carbapenem 2 (5.1%) and 34 (87.2%); 3rd generation cephalosporin 0 (0%) and 10 (25.6%); piperacillin/ tazobactam 0 (0%) and 17 (43.6%); and intravenous quinolone 3 (7.7%), and 18 (46.2%). and intravenous quinolone 3 (7.7%), and 18 (46.2%). and intravenous quinolone were no significant differences between small/middle-sized hospitals and large hospitals that had intervention prococols, there were no significant differences between small/middle-sized hospitals and large hospitals that had intervention prococols, there were no significant differences between small/middle-sized hospitals and large hospitals that and intervention prococols, there were no significant differences between small/middle-sized hospitals and large hospitals that and intervention prococols, and 20 (51.3%); piperacillin/tazobactam 12 (30.8%) and 22 (56.4%). Intervention procedures to use broad-spectrum antimicrobials overall. Nato Res. 7.95% CI = 1.4-23.5, p = 0.023; carbapenem, OR = 7.3, 95% CI = 1.4-23.5, p = 0.018; and intravenous quinolone, OR = 8.3, 95% CI = 1.1-0.18, piperacillin/tazobactart 20.6%, piperacillin/tazobactart piperacillin/tazobactart 20.6%, piperacillin/tazobactart piperacillin/tazobactart piperacillin/tazobactart piperacillin/tazobactart piperacillin/tazobactart piperacillin/tazobacta
Thakkar (2021) [26]	India	Prospective study	 The pre-existing components of the hospital antimicrobial stewardship program included generation of antibiogram, formulation/ education and dissemination of antibiotic policies for surgical prophylaxis, community and hospital acquired infections and auditing antibiotics for surgical prophylaxis Prospective audit and feedback for the restricted antimicrobials Antibiotic restriction using the justification form 	 Around 1.4% of admitted patients were put on restricted antimicrobials. The total days of therapy (DOT) were 41.5/1000 inpatient days Unjustified use of antimicrobials was reported in 13% and recommendation of the AMS for de-escalation were accepted in 89% by the treatment team There was no significant difference between antimicrobial DOT of the restricted antimicrobials between 2018 and 2019 The colistin susceptibility rates remained stable compared to the previous years

Table 3 (continued)				
Study	Country	Study type	AMS strategies	AMS Measures/Metrics
Panditrao (2021) [27]	India	Quasi-experimental study	- Baseline Phase: from April-June 2017 Routine prospective audit and feedback was undertaken - Intervention Phase: from July-December 2017 The following interventions were added: Timeout, Correction of doses, continued education for rational use of antimicrobials, Care bundle approach for prevention of hospital-acquired infections (HAIs)	 There was a reduction in the cumulative DDD/1000 PD for all antimicrobials in the intervention phase Compared with baseline (baseline phase 1326.3 DDD/1000PD vs. intervention phase 1313.5 DDD/1000PD) There was no change in the average number of antimicrobials per individual patient stay in the hospital between the baseline and intervention phases; <i>P</i> = 0.59) DOT/1000PD declined from 1112.3 in the baseline phase to 1048.6 days in the intervention phase, while LOT/1000 PD changed from 956.0 in the baseline phase, while LOT/1000 PD changed from 956.0 in the baseline phase. There was a decrease in DDD/1000 PD for antimicrobials such as piperacillin/tazobactam, imipenem, meropenem, increase in DDD/1000 PD of vancomycin, colistin, cefoperative such as a decrease in percentage of catabapenem use in the intervention phase. There was a decrease in percentage of catabapenem use in the intervention phase compared with the baseline phase of polymyxins, particularly colistin (11.1% vs. 6.2%) and glycopeptides (vancomycin and teicoplanin) (12.3% vs. 11.0%)
Ababneh (2020) [28]	Jordan	Cross-sectional study	This study quantified antimicrobial use in inpatient settings as part of antimicrobial stewardship program surveillance	 In terms of DDDS, carbapenems (ertapenem, meropenem, imipenem) were the most commonly used agents in a total of 28.0 DDD/100 admissions, followed by glycopeptides (van- comycin, teicoplanin) in a total of 26.8 DDD/100 admissions, piperacillin-tazobactam with 20.5 DDD/100 admissions and ceftriaxone with 14.2 DDD/100 admissions, fluoroquinolones (ciprofloxacin and levofloxacin) in a total of 11.2 DDD/100 admissions The highest prescription rate of antibiotics was in the inter- nal medicine wards (49.8 DDD/100 admissions), followed by surgery wards (33.2 DDD/100 admissions), followed by surgery wards (33.2 DDD/100 admissions), intensive care unit (20.6 DDD/100 admissions), piperacillin-tazobactam was the most com- monly used agent (27.6 DD1/100 admissions), glycopeptides (24.7 DD1/100 admissions), fuoroquinolones (12.4 DD1.100 admis- sions), and cefazolin (11.4 DD1/100 admissions)

\sim
$\overline{\mathbf{O}}$
U
_
-
<u> </u>
Ę
<u> </u>
\cap
\sim
. U.
9
9
<u> </u>
U M
_
Ð
e
e
Ð

lable 3 (continued)				
Study	Country	Study type	AMS strategies	AMS Measures/Metrics
Spernovasilis (2021) [29]	Greece	Cross-sectional study	- Prospective audit and feedback strategy, along with a case-based education of treating doctors - Antibiotic review after 24 h, 72 h and 7 days	 Doctors believed that the prospective audit and feedback ASP strategy is more effective and educational than the preauthorization ASP strategy (70.3% and 77.7%, respectively) Most respondents (90.6%) agreed that the implementation of an ASP improves the patients' outcome compared to the absence of such a programme Less than 25% of participants agreed that the prospective audit and feedback strategy of the current ASP should change More than 80% of respondents agreed that in-person con- sultation is the preferred practice for the ASP and education
Ashiru-Oredope (2021) [30] United Kingdom Cross sectional	United Kingdom	Cross sectional study	 Audits and Regular surveillance of antimicrobial use/ Point Prevalence Surveys Quality improvement initiatives Guality improvement initiatives Education, AMS meetings, multiclisciplinary team and ward rounds Writing non-COVID-19 guidelines Wito ans switches MS surveillance activities Introduction of novel biomarkers (e.g., Procalcitonin) for differentiating viral and bacterial infections Introduction of novel biomarkers (e.g., Procalcitonin) for differentiating viral and baccerial infections The use of hospital electronic prescribing systems facilitated AMS activities by antimicrobial pharmacists; allowing them to target their activities, for example, identification of patients receiving excessive durations of antibiotics Infection prevention control Clinics/out-patient consults and Outpatient parenteral antibiotic therapy (OAT) Changing current inpatient processes such as COVID-19 patients receiving a senior review more quickly Prescribing indicators/tragets reporting, and Antibiotic Review Kitt (ARK) AMS committee meeting (formal or informal) 	 From qualitative open questions: respondents highlighted core AMS work e.g., reviewing and writing non-COVID-19 guidelines as being the most affected Respondents were concerned about increased antibiotic use, delayed IV to oral switches (IVOST), and prolonged antibiotic durations The respondents also were concerned that cases of Clostridioids difficile Infection (CD) were rising in some hospitals Stock shortages were also identified as difficult to manage due to overwhelmed supply chains for antibiotics, antivirals and in some cases personal protective equipment (PPE) Positive COVID-19 outcomes included: technology being increasingly used as a tool to facilitate stewardship, e.g., wirtual meetings and ward rounds Another positive outcome was the increased introduction of novel biomarkers (e.g., procalcitonin) for differentiating viral and bacterial infections There as los been a positive increase in the multidisciplinary team

(continued)
ŝ
Tabl

Study	Country	Study type	AMS strategies	AMS Measures/Metrics
Williams (2021) [31]	United Kingdom	United Kingdom Retrospective study	- Seventy-three (33%) patients in the negative PCT group were on antibiotics 48 h following diagnosis of COVID-19 compared with 126 (84%) patients in the positive PCT group ($P < 0.001$), suggesting good compliance with the guideline	Primary outcome: - Patients in the negative PCT group received significantly fewer DDDs of antibiotics (both total and per alive day) com- pared with patients in the positive PCT group (median DDD 3.0 vs 6.8; <i>P</i> < 0.001) - A significant relationship between PCT and total DDDs remained after accounting for confounders; on average, a patient with PCT > 0.25 ng/mL had almost three-fold more DDDs of antibiotics compared with patients with PCT 0.25 ng/mL [coefficient 2.72, 95% confidence interval (CI) 2.03e3.62; <i>P</i> <0.001]
				Secondary outcomes: - Sixty-two (28%) patients in the negative PCT group died compared with 54 (36%) patients in the positive PCT group (P0.021), and 19 (9%) patients in the negative PCT group were admitted to the ICU compared with 28 (19%) patients in the positive PCT group (P0.007) - Meropenem was the only carbapenem used in the study population. With specific reference to meropenem consump- tion, positive PCT was associated with a three-fold increase in the odds of receiving any meropenem during the course of hospital admission (odds ratio 3.16, 95% CI 1.50e6.65; P=0.002)

b) PPS-ECDC Point Prevalence Study of the European Centre for Disease Prevention and Control, QIs Quality Indicators

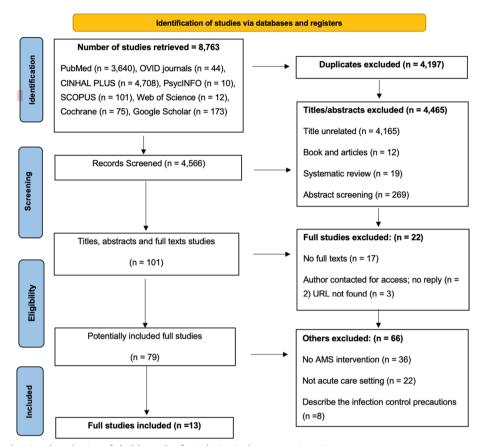
c) PPS-Q/ Point Prevalence Surveys, £0S Length of Stay, ICU Intensive Care Unit, ABT Antibiotic Therapy

d) PAT Postoperative Antibiotic Therapy, LOT Length of Therapy, HAIs Hospital-Acquired Infections, COVID-19 Coronavirus

e) IVOST IV to oral switches, CDI Clostridioides Difficile Infection, PPE Personal Protective Equipment

f) OPAT Outpatient Parenteral Antibiotic Therapy, ARK Antibiotic Review Kit, PCT Procalcitonin, CI Confidence Interval

*Though this study was published during the COVID-19 pandemic, it was conducted before the pandemic and the AMS was implemented BP



PRISMA Flow Chart

Fig. 1 Flow chart showing the selection of eligible studies for inclusion in the systematic review

studies [19, 21–23, 27, 28], Antibiotic Order Form was found in two studies [19, 23], Education was found in six studies [19–23, 26, 27], Computerized Decision Support, surveillance was found in two studies [19, 23], and Laboratory Surveillance and Feedback was found in four studies [19, 22, 24, 26] (Table 4).

During the COVID-19 pandemic, concerning the core AMS strategies, each of AMS Multidisciplinary Team, Prospective Audit & Feedback strategy, and Antibiotic Review was found in two studies [29, 30]. For AMS supplemental strategies, Dose Optimisation strategy was found in only one study [29]. However, each Streamlining/timely de-escalation and Parenteral-to-Oral conversion was found in one study [30]. Additionally, Guidelines and Clinical Pathways were found in three studies [29–31], Education was found in two studies [29, 30]. Computerized decision support and Surveillance were found in one study [31], and Laboratory surveillance and feedback found in two studies [29, 31] (Fig. 2).

Identifying key AMS measures for improvement

Measurement of prescribing performance is essential to evaluate the impact of AMS implementation in clinical practice and its demonstrable benefits for patients. The British scientist mentioned in his Popular Lecture, "If you cannot measure it, you cannot improve it" Lord Kelvin 1824–1907 [32]. Improving antimicrobial use must be measured by Identifying the measurable elements/metrics that can be used to evaluate the outcomes of AMS. These metrics can be used for many purposes, such as quality assurance, improvement, and comparisons/ benchmarking either intra-hospital or Inter-hospital. Establishing what to measure is one of the essential steps to maintain sustainability in AMS intervention [7, 33].

Measuring stewardship can be divided into four categories: antimicrobial consumption, process measures, outcome measures, and financial [34]. Before 2019, there were no reliable means for measuring antimicrobial usage or correlating usage to resistance until 2019, when the WHO promoted measurable tools that can be used

Study			Antimicrobial Stewardship (AMS)	wardship (AMS)							
			AMS Strategies								
			AMS Core Strategies	jies			AMS Supplem	AMS Supplemental Strategies			
	Before-the- pandemic	Before-the- During-the- pandemic pandemic	Multidisciplinary Formulary stewardship restriction team preauthori	Formulary restrictions and preauthorization	Antibiotic Review	Prospective Audit and Feedback	Streamlining/ Dose timely Optin de-escalation of therapy	Dose Optimisation	Parenteral to oral conversion	Guidelines and Clinical Pathways	Antibiotic Order Form
Trivedi (2013) [19]	`		`	`	`	>	\	>	>	>	>
Kallen (2017) [20]	>		`	`		>			>		
Tamma (2021) [21]	>		`		>				>	>	
Surat (2021) [22]	`		`	`		>	>	>		`	
Weston (2012) [23]	`		`	`	>	>	>	>	>	`	>
Mehta (2014) [24]	`		`	`	>	`		>			
Moriyama (2021) [25]	`		`	`		`					
Thakkar (2021) [26]	`		`	`	>	>	>	>	>		
Panditrao (2021) [27]	`		`		>	>	>	>		`	
Ababneh (2020) [28]	>		`		>	>		`		>	
Spernovasilis (2021) [29]		>	`		>	>		>		`	
Ashiru-Oredope (2021) [30]		`	`		`	\$	`		\$	>	
Williams (2021) [31]		>								`	

Table 4 Summary of finding about antimicrobial stewardship implementation before and during the COVID-19 pandemic

	AMS Measure									
	AMS Education	Computerized decision support, surveillance	Laboratory surveillance and feedback	Defined Days of Daily Therapy Dose (DOT) (DDD)	Days of Therapy (DOT)	Length of Stay (LOS)	Cost	Cost Clostridioides Procakitonin Indicators or Difficile (PCT) Quality Infection Improvemen (CDI) Projects	Procalcitonin (PCT)	Indicators or Quality Improvement Projects
Trivedi (2013) [19]	`		,	>	>		5	>		\
Kallen (2017) [20]	`			>	>	>				`
Tamma (2021) [21]	>				>			>		`
Surat (2021) [22]	`		`	>	>	>				`
Weston (2012) [23]	>	`								`
Mehta (2014) [24]			`		>	>	>			`
Moriyama (2021) [25]							>			
Thakkar (2021) [26]	`		`		>					
Panditrao (2021) [27]	`			>	>					`
Ababneh (2020) [28]				>	>					`
Spernovasilis (2021) [29]	`		`							
Ashiru-Oredope (2021) [30]	`							`	>	`
Williams (2021) [31]		`	`	>				`	>	`
Defined Defined Docor	Davis of Thorson, CDI Clo	مانمانا المراقب	CI and the Stave BCT Brocalcito	aic						

Antimicrobial Stewardship (AMS)

Table 4 (continued)

Study

DDD Defined Daily Doses, DOT Days of Therapy, CD/ Clostridioides Difficile Infection, LOS Length of Stay, PCT Procalcitonin

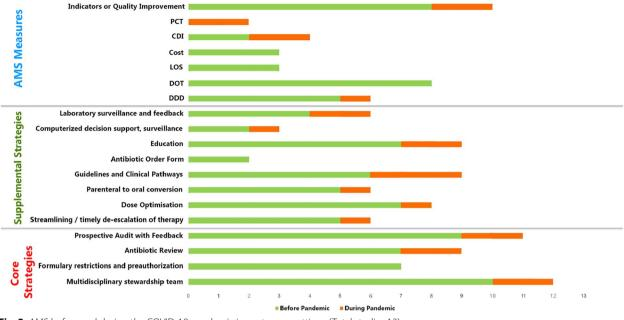


Fig. 2 AMS before and during the COVID-19 pandemic in acute care settings (Total studies 13)

worldwide to accurately reflect antimicrobial usage, such as the Defined Daily Dose (DDD) [34]. WHO defined DDD as the assumed average maintenance dose per day for the antibiotic used for its main indication in adults. To estimate the total number of days of antimicrobial therapy, healthcare personnel divide the total grams of each antimicrobial used for a given period by the WHOdefined DDD for the individual antimicrobials. Because DDD is a standardised unit of measure, it allows comparisons with antimicrobial usage in other hospitals and countries [35]. Each hospital should select suitable measures/metrics that maintain the effective implementation of the AMS. It is important to be aware of each metrics' advantages and disadvantages to maintain a proper selection. For more details about AMS outcome measures and metrics, see Supplementary Tables S8 and S9.

Before the COVID-19 pandemic, DDD was noticed in five studies [19, 20, 22, 27, 28], Days of Therapy (DOT) was found in eight studies [19–22, 24, 26–28], and Length of Stay (LOS) was found in three studies [20, 22, 24], and Cost was found in three studies [19, 24, 25], and CDI was found in two studies [19, 21] However Indicators or Quality Improvement was found in eight studies [19–24, 27, 28].

During the COVID-19 pandemic, DDD was found in only one study [31], – Clostridioides Difficile Infection (CDI) was found in two studies [30, 31], and Procalcitonin (PCT) was found in one study [31]. Indicators or Quality Improvement was found in two studies [30, 31] (Table 4) (Fig. 2).

Discussion

This systematic review analysed data from over 63,921 patients who received antibiotics in acute care settings between 2000 and 2021. The goal was to explore strategies and measures for implementing antimicrobial stewardship (AMS). It was found that overuse and irrational use of antimicrobials is a significant problem for healthcare, which can lead to negative impacts on patient safety, the emergence of antibiotic resistance, and increased economic burden [36, 37]. The majority of respiratory tract infections, particularly Upper Respiratory Tract Infections (URTIs), are caused by viruses but are often treated with antimicrobials [38]. There is a lack of strong evidence supporting AMS implementation, which has led to confusion and disagreement about their effectiveness. This high antimicrobial consumption in COVID-19 patients was initiated after early reports from China revealed that 50% of patients died from secondary bacterial infection [39, 40]. A range of stewardship interventions has been reviewed in the IDSA guidelines [7]. When establishing a new stewardship program, it is best to start with the core strategies and focus on achieving and maintaining them before adding some supplemental strategies. A list of the Antimicrobial Stewardship Toolkit is shown in Table 4 and Fig. 2. In the published literature, effective AMS strategies should be able to decrease antimicrobial exposure, decrease costs, and improve clinical outcomes [24].

AMS core strategies

Two core ASP strategies have emerged: front-end strategies, which involve an approval process for making antimicrobials available (formulary restrictions and preauthorization), and back-end strategies, which involve reviewing antimicrobial use after therapy has been initiated (prospective audit with intervention and feedback). A review of these strategies found that back-end strategies, although more labour-intensive, are more widely practised, more easily accepted by clinicians, and provide more educational opportunities, leading to a more sustained impact on improving antimicrobial prescribing quality [8]. The front-end strategy used BP in 54% of studies, while the back-end strategy was used in 85% of all studies and two studies DP [29, 30].

AMS multidisciplinary team

A multidisciplinary AMS team was found in most of the included studies, 92%. It was considered one of the key components of the structure and governance of the AMS. It consists of a core membership of an infectious disease physician (or lead doctor or physician champion), a clinical microbiologist, and a clinical pharmacist with expertise in infection (Supplementary Figure S2). Other members could be specialist nurses, for example, infection prevention or stewardship nurses, quality improvement /risk management/patient safety managers, and clinicians interested in infection. The multidisciplinary AMS team should perform a gap analysis of antimicrobial use at the facility to identify priority areas for improvement and set up a plan for AMS implementation and measurement [8]. Before the pandemic, one of the studies conducted across the United States (US) hospitals found that proper communication with the multidisciplinary AMS team was key for successful AMS implementation. For example, provide a forum for participants to ask the AMS team questions about project logistics, implementation strategies, and clinical management strategies and to share local successes and challenges. Project email addresses and designated, external site-specific quality improvement experts are also available to all participants at each site [21]. Interestingly, in 2022, there was a study conducted in Lebanon. It was the first study in Lebanon to examine the impact of the implementation of the post-prescription review and feedback (PPRF) AMS program with an infectious disease (ID) physician-driven strategy of AMS. In the intervention period of this program, there was a significant reduction in DOT, type of illness treated, types of antimicrobials in use and an indirect decrease in the length of hospital stay. Though the acceptance of the AMS multidisciplinary team recommendations were 88%, which was higher than in prior studies that typically noted an acceptance rate of 60–70%, COVID-19 was one of the limitations of this study. This is due to shortages of providers, which affected the ease of education of the treatment teams DP [41]. During the COVID-19 pandemic, a study conducted in the United Kingdom (UK) aimed to measure the COVID-19 impact on national antimicrobial stewardship (AMS) activities. There has also been a positive increase in multidisciplinary work where pharmacist contributions have been welcomed. Increased awareness of antimicrobial guidelines and improvements seen in infection prevention [30].

A multidisciplinary AMS team was found in most of the included studies, 92%. It was considered the key components of the structure and governance of the AMS. The team typically consists of an infectious disease physician, clinical microbiologist, clinical pharmacist with expertise in infection, and other members such as specialist nurses and quality improvement/patient safety managers [8]. The multidisciplinary AMS team was responsible for analysing antimicrobial use at the facility and developing a plan for AMS implementation and measurement. Communication with the AMS team was found to be important for successful AMS implementation in one study conducted in the United States [19].

Formulary restrictions and pre-authorization

The study was conducted in Pennsylvania and compared the change from the pre-authorisation AMS strategy to the prospective audit with feedback. There was a significant increase in the use of the affected antimicrobials and the overall use of all antimicrobial agents. During the preintervention period, both total systemic antimicrobial use (-9.75 DOT/1,000-PD per month) and broad-spectrum anti-gram-negative antimicrobial use (-4.00 DOT/ 1,000-PD) declined [24]. Another study was conducted in Massachusetts. It aimed to study the new restriction methods, such as Front-End Back End, Automatic Stop Orders, ID Consult and Verbal Approval. It included a list of restricted antimicrobial agents (broad spectrum and later generation antimicrobials), such as New Specific Medication Restrictions: Anti-Pseudomonas, Carbapenems, Tigecycline, Vancomycin, Colistin, Daptomycin, Linezolid, Antifungals, Fluoroquinolones. The result from this study indicated that Daptomycin and Linezolid were the most frequently restricted antimicrobials [23]. An interesting study conducted in India evaluating the use of the justification form to prescribe restricted antimicrobials, such as colistin, polymyxin B, tigecycline, intravenous (IV) minocycline, IV fosfomycin, daptomycin & echinocandins (caspofungin, micafungin & anidulafungin) found that prescribing any of these antimicrobials necessitated filling an antimicrobial justification form, which was then sent to the AMS multidisciplinary committee. These forms were tallied with a daily indent list from the pharmacy of restricted antimicrobials, and any missing forms were requested to be submitted. At 48–72 h from the time of prescription, the AMS committee for review [26].

Antibiotic review

The antibiotic review was one of the effective AMS strategies BP and DP. It was found in 69% (9 of 13) of the included studies. Antibiotic review could be conducted after 24 h (Day 1) of prescribing the antibiotics. It included a review of the doses and the possibility of an IV-to-oral switch. It also could be conducted on Day 4 to review appropriateness considering microbiological culture results or on Day 7 to review the duration of therapy [8]. We found that the antibiotic review 48-72 Hours from the time of prescription was conducted by microbiology [22] or the AMS multidisciplinary committee [26]. Interestingly, the use of the Team Antibiotic Review Form (TARF) Document by frontline prescribers was significant in decreasing antibiotic use. It was used in conjunction with antibiotic stewards for patients actively receiving antibiotics to facilitate discussions about appropriate antibiotic prescribing using the Four Moments framework; A) Make the diagnosis; B) Cultures and Empiric Therapy; C) Stop, Narrow; D) Change to Oral antibiotics; E) Duration. The use of promotional and attractive materials to promote the Four Moments of Antibiotic Decision-Making, such as posters, pocket cards, and screen savers, to advertise the Four Moments Framework. Antibiotic use was decreased by 30.3 DOT per 1000 PD (95% CI, -52.6 to -8.0 DOT; P = 0.008). Additionally, the incidence rate of hospital-onset C difficile laboratory-identified events decreased by 19.5% (95% CI, -33.5% to -2.4%; P = 0.03) [21].

Interestingly, in the study conducted in the United Kingdom (UK), 58 UK acute hospital organisations expressed an interest in participating. In England, the Department of Health's guidance Start Smart-Then Focus required prescribers to review and revise antibiotic prescriptions every 48-72 h.12. In the USA, the analogous term antibiotic timeouts is used. Still, revised Centres for Disease Control and Prevention guidance in 2019 prioritised pharmacist-led audits and feedback to prescribers. This study aimed to evaluate a multifaceted behaviour change intervention, i.e., the Antibiotic Review Kit (ARK), designed to reduce antibiotic use among adult acute general medical inpatients by increasing appropriate decisions to stop antibiotics at clinical review. It focused on decisions to stop rather than decisions to start antibiotics. Most AMS champions were microbiologists. There was no evidence that sites that achieved greater reductions in antibiotic DDDs per admission had larger increases in mortality than did sites with smaller reductions in antibiotic DDDs per admission. Interestingly, a study published in 2022 in the UK investigating the antibiotic review kit intervention resulted in sustained reductions in antibiotic use among adult acute general medical inpatients. The onset of the COVID-19 pandemic probably explains the weak, inconsistent intervention effects on mortality. Hospitals should use the antibiotic review kit to reduce antibiotic overuse. Despite its limitations, the final model adjusting for COVID-19, the ARK intervention resulted in mean reductions in antibiotic use of 4.8% per year but no immediate reduction [42].

Prospective audit and feedback

Another study conducted in Greece. It was focused on the prescription of carbapenems with regard to the indication, dosage and duration of treatment, combined with the judicious use of carbapenem-sparing antibiotics whenever appropriate. The programme is based on the prospective audit and feedback strategy, along with a case-based education of treating doctors. An infectious diseases (ID) specialist and an ID fellow are being alerted by the hospital pharmacy upon prescription request for carbapenem and provide unsolicited in-person ("handshake") consultation within 72 h for all patients for whom the treating doctors have prescribed carbapenem. The antibiotic review and ward rounds. Further ID consultation service upon request is available 7 days a week, 24 h a day, through telephone or in-person [29].

The Systematic implementation of AMS has shown promising outcomes. AMS was started by the Baseline Phase, which started from April to June 2017. It included a routine prospective audit, and feedback was undertaken. Followed by the Intervention Phase, which started from July-December 2017. In this phase, the following interventions were added: Timeout, Correction of doses, continued education for rational use of antimicrobials, and Care bundle approach for prevention of hospitalacquired infections (HAIs). During various interventions. 89 queries/suggestions were made during the baseline phase for 49 (52.1%) of 94 patients, while 196 queries/ suggestions were made during the intervention phase for 94 (38.7%) of 243 patients. In both phases, the average number of queries raised was 2 per patient. Queries for de-escalation saw an increase in the intervention phase. This approach could be used in hospitals with limited resources in developing countries and show some benefits of such interventional strategies in resource-limited settings [27].

AMS supplemental strategies

The Streamlining/timely de-escalation of therapy strategy was found in five studies BP and only one study DP [30].

This strategy was implemented with an antimicrobial timeout of 48 h. It consists of re-evaluating the patients' empirical and/or definitive antimicrobial regimen, after which the antimicrobials were either continued, escalated or de-escalated according to the patient's clinical condition. This strategy was also part of the regular prospective audit and feedback, where the data-recording team kept track of the timelines and doctors in-charge regarding timeout for each patient [27].

Antibiotic de-escalation strategy in Community-Acquired Pneumonia (CAP) was one of the AMS activities that were significantly affected by the COVID-19 pandemic [30] (Table 4) (Fig. 2).

Both dose optimisation/antibiotic dose adjustment and parenteral-to-oral conversion protocols showed significant outcomes with P-values of 0.03 and 0.04, respectively, in the multi-centre study of California - US, which included 422 general acute care hospitals [19]. During the pandemic, dose optimisation could be used for the specific antibiotic, such as Carbapenems, which focused only on the prescription of carbapenems with regard to the indication, dosage and duration of treatment, combined with the judicious use of carbapenem-sparing antibiotics whenever appropriate. This approach was an essential part of AMS implementation DP [29]. Additionally, in the study assessing the Impact of COVID-19 on Antimicrobial Stewardship Activities/Programs among HCPs in the United Kingdom, respondents were concerned about increased antibiotic use, including increased use of broad-spectrum antibiotics, delayed parenteral-to-oral switch [30].

Guidelines and Clinical Pathways were the most used, as they were applied in 69% BP and DP. However, the organisational collaboration in applying the AMS guidelines and clinical pathways strategy was effectively implemented during the pandemic [30, 31]. In addition, adherence to the local, national, and international guideline recommendations is vital to prevent over- and inappropriate prescribing of antimicrobials. During the pandemic, we found that the availability of updated antimicrobial guidelines, such as the National Institute for Health and Care Excellence (NICE), as well as international guidelines from the WHO and the International Pharmaceutical Federation (FIP), were highly effective. The management of clinical pathways, such as pneumonia and respiratory tract infections in COVID-19 patients, should also be updated [30]. Additionally, the local or organisational clinical practice guidelines should be adapted based on the local antibiograms and resistogram in order to maintain the relevance of the antimicrobial guidelines, as recommended, which has an essential role in decreasing the inappropriate use of antibiotics and decreasing the AMR [22].

In Scotland, Concern regarding bacterial co-infection complicating SARS-CoV-2 has created a challenge for antimicrobial stewardship. Following the introduction of national antibiotic recommendations for suspected bacterial respiratory tract infections complicating COVID-19, a point prevalence survey of prescribing was conducted across acute hospitals in Scotland. Patients in designated COVID-19 units were included, and demographic, clinical and antimicrobial data were collected from 15 hospitals on a single day between 20 and 30th April 2020. Comparisons were made between SARS-CoV-2 positive and negative patients and patients in non-critical care and critical care units. Factors associated with antibiotic prescribing in SARS-CoV-2 positive patients were examined using Univariable and multivariable regression analyses. A relatively low prevalence of antibiotic prescribing in SARS-CoV-2 hospitalised patients and a low proportion of broad-spectrum antibiotics in non-critical care settings were observed, potentially reflecting national antimicrobial stewardship initiatives. Broad-spectrum antibiotic and antifungal prescribing in critical care units were observed, indicating the importance of infection prevention and control and stewardship initiatives in this setting [43].

AMS education

Before the pandemic, AMS education using active learning activities showed promising results. For example, we found a study conducted across the United States (US) hospitals that applied educational activities and webinars that encouraged collaboration with the clinical microbiology laboratory, integrating nurses into stewardship activities and antibiotic allergies. This AMS educational program entitled 'Building Stewardship: A Team Approach Enhancing Antibiotic Stewardship in Acute Care Hospitals' offered by the Agency for Healthcare Research and Quality (AHRQ) safety program was highly effective, as it focused on the importance of Antimicrobial Stewardship Programs (ASPs), strategies for implementation, and operational issues, including an understanding of pharmacodynamics, business models, and electronic surveillance [23]. The AHRQ educational components were also used in another study in an innovative and easy way, such as 1-Page documents and accompanying user guides on infectious disease syndromes. The document could be used as (1) informational attractive display posters, (2) discussion points on clinical rounds, or (3) an outline for developing local guidelines [21]. However, during the pandemic, AMS education was found in only one study and showed an essential impact. There was a critical need for structured AMS education to deal effectively with any emergency/ crisis [30].

Computer Decision Support & Surveillance and Antibiotic Order Form strategy was found only in two studies BP. However, only Computer decision support & surveillance was found in one study DP [30]. During the pandemic, the use of technology has a significant impact on AMS implementation. Positive outcomes of COVID-19 on AMS activities included: technology being increasingly used as a tool to facilitate stewardship, e.g., virtual meetings and ward rounds.

The use of hospital electronic prescribing systems facilitated AMS activities by antimicrobial pharmacists. There was a UK-wide decrease in audit activities undertaken by antimicrobial pharmacists. Additionally, PHE Fingertips data support the suspicion of increased 'just in case' prescribing of antimicrobials was decreased DP. The national surveillance database indicated a substantial increase in antibiotic prescribing (DDD/1000 admissions) in the COVID-19 period [30]. The use of integrated computerised systems was still effective in reducing AMR. Interestingly, the use of new technology ideas, such as mobile applications in updating the antimicrobial guidelines was effective, such as the Commonwealth Partnerships for Antimicrobial Stewardship (CwPAMS) App [30], antibiotic order forms, prescribing and availability of guidelines on smartphones [44].

Laboratory surveillance and feedback were found in 46% of the included studies. The surveillance of antimicrobial use and resistance has been used as a crucial part of AMS implementation, especially when accompanied by other strategies, such as antibiotic restriction, as shown in the study conducted in Germany. The formulary restriction of specific antibiotics (e.g., tigecycline and colistin), the creation of selective antibiotic resistogram profiles, the implementation and electronic access to antimicrobial prescribing guidelines, and mobile applications were used as AMS toolkit BP [22]. laboratory results and microbiology were essential data sources in AMS implementation [24]. During the Pandemic, reviewing the patient laboratory data was also an integral part of the patient's clinical examination by the ID specialist or ID fellow. It is also accompanied by a review of the patient's laboratory data, all prescribed antimicrobials, and a subsequent daily, rounding-based, in-person approach to feedback by the ID doctors. Additionally, it was used in AMS case-based education [29].

AMS measures and quality improvement

As mentioned in the result section, there should be measures/metrics to properly manage AMS implementation. This could be conducted by identifying the measures that can be used to evaluate the outcome of AMS implementation to improve antibiotic use and AMS intervention strategies. These measures or metrics can be used for many purposes, such as quality assurance, improvement, comparisons, and benchmarking. Measuring AMS can be divided into four categories: antimicrobial consumption, process measures, outcome measures, and financial [45]. The AMS strategies have significant value with beneficial clinical, resistance and economic impact(s) [46] (Table 4) (Fig. 2). For more details, see Supplementary Table S7.

Monitoring trends in antimicrobial use and resistance within a hospital over several years and also identifying small changes in a single ward over a one-month period are essential to adapting empiric treatment according to local resistance trends, demonstrating changes in practice over time and identifying wards with high antimicrobial usage or use of non-policy antimicrobials and define targeted interventions required [8]. Surveillance of antimicrobial use and resistance is important either at the hospital, local, regional, and national levels, such as in the UK [47], Wales [48], Sweden [49], Australia [50], and Canada [51] and at the global level, such as WHO [52, 53] and ECDC [54].

Quality improvement and indicators were the most commonly used measures among the included studies, as found in about 83% of the included studies. However, quality improvement projects were found in two studies during the COVID-19 pandemic [30, 31]. It could be used at any stage of the antibiotic use process. The quality improvement activity assists clinicians in selecting the appropriate antibiotic, dose, duration, and route of administration to optimise clinical outcomes while minimising the selection of pathogenic organisms and the emergence of resistance. Importantly, there was an increasing linkage between ASPs and 146 hospital patient safety and quality initiatives. Interestingly, it was important to follow up and monitor results using appropriate quality improvement committees [19]. A single-centre quality improvement study with a retrospective evaluation of the impact of antimicrobial stewardship measures on optimising antibacterial use in intra-abdominal infections requiring emergency surgery was performed [22]. The use of the performance of a PPS to provide feedback on validated quality indicators (QIs) for appropriate antibiotic use (PPS-QI) demonstrated a reduction in geometric mean LOS of 0.8 days in the multicentre cluster-randomized clinical trial to improve antibiotic use and reduce the length of stay in hospitals in the Netherlands [20]. Quality improvement activities, such as national quality improvement schemes, were one of the AMS measures that were negatively impacted by the COVID-19 pandemic [30]. It could also be used to measure the improvement of AMS activities, such as the use of PCT-based guidelines as a useful tool for rationalising the use of antibiotics in patients with COVID-19 [31]. The presence of ongoing AMS quality indicators is

one of the essential factors in maintaining preparedness for any emergency or crisis, especially at the national level [54]. During the Pandemic, an interesting study was conducted at Sheffield Teaching Hospitals NHS Foundation Trust (STHNFT). The aim of this study was to evaluate the effectiveness of the implemented guideline, which recommended that antibiotics can be withheld in patients with COVID-19 with PCT <0.25 ng/mL unless felt necessary by a senior clinician. Additionally, the PCT in an electronic 'COVID order set' facilitated AMS measures and surveillance was included. This study found that a PCT-based guideline can be a useful tool for rationalising the use of antibiotics in patients with COVID-19 [31].

Both LOS and Cost were found in three studies, only BP. The use of LOS had several advantages: it was easy to measure, could be applied to all admitted patients, reflected the recovery time of hospitalised patients and drove hospital costs [20]. LOS was used to examine the antimicrobial use and length of stay (LOS) before and after a change in AMS approach at the Hospital of the University of Pennsylvania, a 776-bed tertiary care academic medical centre in Philadelphia and showed a significant increase after the change in AMS strategy from Pre-authorization and Prospective Audit with Feedback [24]. Interestingly, when prior to authorisation, AMS strategy was conducted in costly antibiotics, such as including aztreonam, ceftazidime, daptomycin, levofloxacin, linezolid, and meropenem) and showed a promising outcome in decreasing the LOS and cost. LOS is an important factor in healthcare cost analysis. Based on the national health insurance claims database and specific health check-ups in Japan, the importance of appropriate use of antibiotics and AMS implementation was paramount [25].

Before 2019, there were no reliable means for measuring antimicrobial usage. The WHO promoted measurable tools, such as the defined daily dose (DDD) and Day of Therapy (DOT), to allow comparisons for antimicrobial usage among hospitals and countries [33, 55]. In the included studies, the DDD and DOT are the most common AMS measures, as it was used in 53% of BP and 28% of DP. Significantly, we found another study promoted the use of KPIs, such as the AMR local indicators—produced by the UKHSA among the National Health Service (NHS) hospitals in England, and it showed a significant outcome in AMS and provided a comparative measure for the antibiotic prescribing among different periods DP [30, 56].

On the other hand, the CDI rate was used in measuring the outcome of AMS implementation [19]. It was found that a reduction in antibiotic use and hospitalonset CDI rates was an outcome of implementing the Agency for Healthcare Research and Quality Safety Page 20 of 24

Program across US hospitals [21]. During the pandemic, there was a concern about increasing CDI rates as a result of the COVID-19 pandemic across all National Health Service (NHS) acute trusts in England [30]. Interestingly, data on CDI was collected as a contribution to AMS activities DP [31].

A study published in Cambridge University Press aimed to develop and implement antibiotic stewardship activities in urgent care targeting non-antibioticappropriate acute respiratory tract infections (ARIs). The AMS activities were started in fiscal 2020 and included measure development, comparative feedback, and clinician and patient education. This study measured antibiotic prescribing in fiscal years 2019, 2020, and 2021 for the stewardship targets, potential diagnosis-shifting visits, and overall. Additionally, it collected patient satisfaction data for ARI visits. The antibiotic prescribing rate decreased for stewardship-measure visits from 34% in FY19 to 12% in FY21. Although AMS was affected by the COVID-19 pandemic, an ambulatory antimicrobial stewardship program that focused on improving nonantibiotic-appropriate ARI prescribing was associated with decreased prescribing for (1) the stewardship target, (2) a diagnosis-shifting measure, and (3) overall antibiotic [57]. The first step to improving the current situation is to measure how medicines areused and this forms the basis of advocacy for change [58]. Clinical pharmacist has a critical role in AMS, and can be effective in implemented sustainable change [59].

Limitations of the systematic review

Searching only published databases could have resulted in missing some potentially relevant but unpublished studies from the review. Secondly, limiting studies to being published in English could have resulted in missing essential studies published in other languages.

Limitations of the evidence

To the knowledge of the authors, this is the first systematic review to assess the AMS implementation of BP and DP. However, there are insufficient studies using AMS strategies and measures. The authors did their best to compare the AMS strategies and measures, but variations in their use affected the comparability of findings across studies.

Comparison with existing literature

A few reviews have assessed AMS in hospitalised patients. However, none of the reviewers has focused on the core and supplemental AMS strategies, nor the AMS measures in secondary care and acute care settings BP and DP as explored in this present systematic review.

Implications for research and practice

Few studies identified the AMS measures, the use of AMS indicators and quality improvement projects which are relevant to this systematic review. Therefore, further studies are required to provide measurable indicators for assessing AMS implementation. It will also enable the planning and evaluation of suitable AMS interventions. Secondly, further research is required to develop methods for standardised measurements for AMS implementation that will allow greater comparability of AMS outcomes and measures across studies. Lastly, there was evidence that antibiotic use is best achieved with organisational collaboration, especially during an emergency or pandemic.

Conclusion and recommendations

This systematic literature review investigated the AMS strategies and measures used in the acute care settings BP and DP. Advocacy for AMS must continue in the post-pandemic era to assure the safety of patient care. There are so many lessons learnt from the COVID-19 pandemic. These lessons and further recommendations from this systematic review were as follows:

- 1. In order to set up AMS, a multidisciplinary team is one of the key components of the structure and governance of the ASP in acute care settings BP and DP.
- 2. When establishing a new stewardship program, it is best to start with the core strategies and focus on achieving and maintaining them before adding some of the supplemental strategies.
- 3. Each Hospital should select the relevant AMS intervention tools to maintain the appropriate use of antibiotics and decrease the AMR. The types of interventions selected, how to be delivered, and by whom will be determined by local resources need and available expertise.
- 4. A prospective Audit with Feedback and Antibiotic Review core strategies showed promising outcomes in AMS implementation DP.
- 5. Guidelines, & Clinical Pathways, Guidelines and Education strategies were important to maintain the successful implementation of AMS BP and DP.
- 6. The development of national prescribing indicators helped to promote the appropriate antibiotic use during-the-pandemic, such as the UK five-year National Action Plan 2019–2024, with ambitions to reduce UK antimicrobial use in humans by 15% by 2024.
- 7. Novel AMS measures, such as Procalcitonin-guided antibiotic prescribing, showed a promising effect on AMS implementation. Results showed reduced anti-

biotic consumption in patients with PCT 0.25 ng/mL with no increase in mortality. Further research is recommended to identify the optimal cut-off value for PCT in this setting.

- 8. DDD and DOT are the most common AMS measures among the other measures. There is a need to standardise AMS measures in order to provide a comparison of outcomes and planning of effective AMS implementation.
- 9. The use of an integrated Computerised Decision Support System and Surveillance is required to maximise the use of technical support in sustained AMS implementation and measuring, which would be beneficial in preparing for any future crisis or emergencies.

Abbreviations

Abbieviau	013
ABT	Antibiotic Therapy
AHRQ	Agency for Healthcare Research and Quality
AMS	Antimicrobial Stewardship
AMS	Antimicrobial Stewardship
ARK	Antibiotic Kit Review
ASP	Antimicrobial Stewardship Program
AMR	Antimicrobial Resistance
ARIs	Acute respiratory tract infections
BP	Before-the-pandemic
BSAC	British Society for Antimicrobial Chemotherapy
CAP	Community-Acquired Pneumonia
CBA	Controlled Before-After
CDI	Clostridioides Difficile Infection
CI	Confidence Interval
COVID-19	Coronavirus
CwPAMS	Commonwealth Partnerships for Antimicrobial Stewardship
DDD	Defined Daily Doses
DOT	Days of Therapy
DP	During-the-pandemic
ECDC	European Centre for Disease Prevention and Control
FIP	International Pharmaceutical Federation
HAIs	Hospital-Acquired Infections
HCPs	Healthcare Professionals
ICU	Intensive Care Unit
IVOST	IV to oral switches
IDSA	The Infectious Diseases Society of America
IV	Intravenous
ISRCTN	International Standard Randomised Controlled Trial Number
LOS	Length of Stay
LOT	Length of Therapy
MMAT	Mixed Method Appraisal Tool
NHS	National Health Service
NICE	National Institute for Health and Care Excellence
STHNFT	Sheffield Teaching Hospitals NHS Foundation Trust
OPAT	Outpatient Parenteral Antibiotic Therapy
PAT	Postoperative Antibiotic Therapy
PCT	Procalcitonin
PPE	Personal Protective Equipment
PPS-ECDC	Point Prevalence Study of the European Centre for Disease Preven- tion and Control
PPS-QI	Point Prevalence Surveys; LOS—Length of Stay; ICU—Intensive Care Unit; ABT—Antibiotic Therapy
PHE	Public Health England
PICOS	Population, Intervention, Comparison, Outcome, Setting
PRISMA	Preferred Reporting Items for Systematic Reviews
	referred hepsiting items for systematic neviews

PPS-ECDC	Point Prevalence Study of the European Centre for Disease Preven-
	tion and Control
PPRF	Post-prescription review and feedback
Qls	Quality Indicators
RCTs	Randomized Controlled Trials
STHNFT	Sheffield Teaching Hospitals NHS Foundation Trust
SARS-CoV-	2; COVID-19 Severe acute respiratory syndrome coronavirus-2
TARF	Team Antibiotic Review Form
URTIs	Upper Respiratory Tract Infections
US	United States
UK	United Kingdom
UH	University of Hertfordshire
WHO	World Health Organization

Supplementary Information

The online version contains supplementary material available at https://doi. org/10.1186/s12889-023-15072-5.

Additional file 1: Supplementary Table S1. Descriptive definitions of Antimicrobial Stewardship. Supplementary Table S2. Rationale behind selecting each database used to conduct the systematic literature review. Supplementary Table S3. The systematic review of the search terms in different databases. Supplementary Table S4. The quality of the included studies using MAAT. Supplementary Table S5. Antimicrobial Stewardship Core and Supplemental Strategies. Supplementary Table S6. Definition of some of AMS strategies. Supplementary Table S7. AMS Strategies and their related outcomes. Supplementary Table S8. Suggested measures for antimicrobial stewardship. Supplementary Table S9. ASP Metrics Example. Supplementary Figure S1. Data extraction Form. Supplementary Figure S2. A multidisciplinary approach to antimicrobial stewardship implementation.

Acknowledgements

The authors wish to acknowledge the support of "UK Public Health England" for providing the AMS toolkit and AMR 5-year action plan that was so helpful in preparing and benchmarking this systematic review. The authors would also like to acknowledge the Academic Support team from the University of Hertfordshire (UH), who helped in reviewing this study.

Authors' contributions

RAE participated in protocol development, literature searching, data extraction, data analysis and manuscript preparation; NU participated in protocol development and data analysis and independently reviewed the quality of studies and manuscript preparation. ZA participated in protocol development, literature searching, and data extraction, independently reviewed the quality of studies, selection, and driving ideas, and provided subject-specific comments to update the manuscript. ABA conducted the data extraction for the included studies independently. The author(s) read and approved the final manuscript.

Authors' information

The following authors are members of the Department of Clinical, Pharmaceutical and Biological Sciences, University of Hertfordshire School of Life and Medical Sciences, United Kingdom. RAE is a PhD Candidate, and two future studies will be conducted at Bedfordshire Hospitals NHS Foundation Trust. The study protocol has been published in the ISRCTN.

Funding

We received no funding for the development of this manuscript.

Availability of data and materials

All data supporting the conclusions of this article are included within the article and a list of references.

Declarations

Ethics approval and consent to participate Not applicable.

Consent for publication

Not applicable.

Competing interests

The authors declare that they have no competing interests.

Received: 10 August 2022 Accepted: 17 January 2023 Published online: 10 February 2023

References

- Chung GW, Wu JE, Yeo CL, et al. Antimicrobial stewardship: a review of prospective audit and feedback systems and an objective evaluation of outcomes. Virulence. 2013;4:151–7.
- Review on Antimicrobial Resistance: tackling a crisis for the health and wealth of nations. https://amr-review.org/sites/default/files/AMR%20Rev iew%20Paper%20-%20Tackling%20a%20crisis%20for%20the%20health% 20and%20wealth%20of%20nations_1.pdf.
- 3. Organization WH. Antimicrobial stewardship programmes in health-care facilities in low- and middle-income countries: a WHO practical toolkit [Internet]. apps.who.int. World Health Organization; 2019. Available from: https://apps.who.int/iris/handle/10665/329404.
- Murray CJ, Ikuta KS, Sharara F, et al. Global burden of bacterial antimicrobial resistance in 2019: a systematic analysis. Lancet. 2022;399:629–55.
- Start Smart Then Focus Antimicrobial Stewardship Toolkit for English Hospitals: https://assets.publishing.service.gov.uk/government/uploa ds/system/uploads/attachment_data/file/417032/Start_Smart_Then_ Focus_FINAL.PDF.
- NICE. Overview | Antimicrobial stewardship: systems and processes for effective antimicrobial medicine use | Guidance | NICE. Nice.org.uk. NICE; 2015. Available from: https://www.nice.org.uk/guidance/ng15.
- Dellit TH, Owens RC, McGowan JE, et al. Infectious Diseases Society of America and the Society for Healthcare Epidemiology of America Guidelines for Developing an Institutional Program to Enhance Antimicrobial Stewardship. Clin Infect Dis. 2007;44:159–77.
- Antimicrobial Stewardship From Principles to Practice e-book. The British Society for Antimicrobial Chemotherapy. Available from: https://bsac. org.uk/antimicrobial-stewardship-from-principles-to-practice-e-book/. [Cited 2022 Dec 29].
- 9. Phelan AL, Katz R, Gostin LO. The novel coronavirus originating in Wuhan, China: challenges for global health governance. JAMA. 2020;323:709–10.
- 10. WHO COVID-19 Dashboard. Geneva: World Health Organization. https://covid19.who.int/.
- Murgadella-Sancho A, Coloma-Conde A, Oriol-Bermúdez I. Impact of the strategies implemented by an antimicrobial stewardship program on the antibiotic consumption in the coronavirus disease 2019 (COVID-19) pandemic. Infect Control Hosp Epidemiol. 2022;43(9):1292-1293. https:// doi.org/10.1017/ice.2021.237.
- Zhou F, Yu T, Du R, et al. Clinical course, and risk factors for mortality of adult inpatients with COVID-19 in Wuhan, China: a retrospective cohort study. Lancet. 2020;395:1054–62.
- Hamidi AA, Yilmaz Ş. Antibiotic consumption in the hospital during COVID-19 pandemic, distribution of bacterial agents and antimicrobial resistance: a single-center study. J Surg Med. 2021;5:124–7.
- 14. Khan S, Hasan SS, Bond SE, et al. Antimicrobial consumption in patients with COVID-19: a systematic review and meta-analysis. Expert Rev Anti Infect Ther. 2021;20:1–24.
- 15. PROSPERO International prospective register of systematic reviews. https://www.crd.york.ac.uk/prospero/display_record.php?ID=CRD42 021242388.
- Page MJ, McKenzie JE, Bossuyt PM, et al. The PRISMA 2020 statement: an updated guideline for reporting systematic reviews. BMJ. 2021;372:n71.
- 17. Wilczynski NL, Haynes RB, Hedges Team. Developing optimal search strategies for detecting clinically sound prognostic studies in MEDLINE: an analytic survey. BMC Med. 2004;2:23.
- Hong QN, Pluye P, Fàbregues S, et al. Mixed methods appraisal tool (MMAT), version 2018. Canada: IC Canadian Intellectual Property Office; 2018.

- 19. Trivedi KK, Rosenberg J. The State of Antimicrobial Stewardship Programs in California. Infect Control Hosp Epidemiol. 2013;34:379–84.
- Kallen MC, Hulscher MEJL, Elzer B, et al. A multicentre cluster-randomized clinical trial to improve antibiotic use and reduce length of stay in hospitals: Comparison of three measurement and feedback methods. J Antimicrob Chemother. 2021;76:1625–32.
- Tamma PD, Miller MA, Dullabh P, et al. Association of a Safety Program for Improving Antibiotic Use with Antibiotic Use and Hospital-Onset Clostridioides difficile Infection Rates among US Hospitals. JAMA Netw Open. 2021;4:e210235.
- Surat G, Vogel U, Wiegering A, et al. Defining the scope of antimicrobial stewardship interventions' on the prescription quality of antibiotics for surgical intra-abdominal infections. Antibiotics. 2021;10:1–13.
- Weston A, Epstein L, Davidson LE, et al. The Impact of a Massachusetts State-Sponsored Educational Program on Antimicrobial Stewardship in Acute Care Hospitals. Infect Control Hosp Epidemiol. 2013;34:437–9.
- Mehta JM, Haynes K, Wileyto EP, et al. Comparison of Prior Authorization and Prospective Audit with Feedback for Antimicrobial Stewardship. Infect Control Hosp Epidemiol. 2014;35:1092–9.
- Moriyama Y, Ishikane M, Kusama Y, et al. Nationwide cross-sectional study of antimicrobial stewardship and antifungal stewardship programs in inpatient settings in Japan. BMC Infect Dis. 2021;21:355.
- Thakkar P, Singhal T, Shah S, et al. The implementation and outcome of a 2-year prospective audit and feedback-based antimicrobial stewardship program at a private tertiary care hospital Source of support. Indian J Med Microbiol. 2021;39:425–8.
- Panditrao A, Shafiq N, Kumar-M P, et al. Impact of an antimicrobial stewardship and monitoring of infection control bundle in a surgical intensive care unit of a tertiary-care hospital in India. J Glob Antimicrob Resist. 2021;24:260–5.
- Ababneh MA, Jaber M, Rababa'h A, et al. Prevalence of antimicrobial use in a tertiary academic hospital: a venue for antimicrobial stewardship programs. Expert Rev Anti Infect Ther. 2021;19:1047–51.
- 29. Spernovasilis N, lerodiakonou D, Spanias C, et al. Doctors' perceptions, attitudes and practices towards the management of multidrug-resistant organism infections after the implementation of an antimicrobial stewardship programme during the covid-19 pandemic. Trop Med Infect Dis. 2021;6:20.
- Ashiru-Oredope D, Kerr F, Hughes S, et al. Assessing the Impact of COVID-19 on Antimicrobial Stewardship Activities/Programs in the United Kingdom. Antibiotics. 2021;10:110.
- Williams EJ, Mair L, de Silva TI, et al. Evaluation of procalcitonin as a contribution to antimicrobial stewardship in SARS-CoV-2 infection: a retrospective cohort study. J Hosp Infect. 2021;110:103–7.
- Kelvin WT, Gerstein University of Toronto. Popular lectures and addresses. Internet Archive. London Macmillan; 1889. Available from: https://archive. org/details/popularlecturesa01kelvuoft. [Cited 2022 Dec 30].
- World Health Organization. Medicines use in primary care in developing and transitional countries : fact book summarizing results from studies reported between 1990 and 2006. https://apps.who.int/iris/handle/10665/ 70032.
- Organization WH. Antimicrobial stewardship programmes in health-care facilities in low- and middle-income countries: a WHO practical toolkit. apps. who.int. World Health Organization; 2019. Available from: https://apps.who. int/iris/handle/10665/329404.
- WHOCC. WHOCC ATC/DDD Index. Whocc.no. 2019. Available from: https://www.whocc.no/atc_ddd_index/.
- Antimicrobial stewardship: European Centre for Disease Prevention and Control. https://www.ecdc.europa.eu/en/publications-data/directory-guida nce-prevention-and-control/prudent-use-antibiotics/antimicrobial.
- Dadgostar P. Antimicrobial Resistance: Implications and Costs. Infection and Drug Resistance. 2019. Available from: https://www.dovepress.com/antim icrobial-resistance-implications-and-costs-peer-reviewed-fulltext-article-IDR.
- Li J, Song X, Yang T, et al. A Systematic Review of Antibiotic Prescription Associated With Upper Respiratory Tract Infections in China. Medicine. 2016;95:e3587.
- Murgadella-Sancho A, Coloma-Conde A, Oriol-Bermúdez I. Impact of the Strategies Implemented by an Antimicrobial Stewardship Program on the Antibiotic Consumption in the Covid-19 Pandemic. Infect Control Hosp Epidemiol. 2021;21:1–5.

- Lucien MAB, Canarie MF, Kilgore PE, et al. Antibiotics and antimicrobial resistance in the COVID-19 era: Perspective from resource-limited settings. Int J Infect Dis. 2021;104:250–4.
- Shallal A, Lahoud C, Merhej D, Youssef S, Verkler J, Kaljee L, et al. The Impact of a Post-Prescription Review and Feedback Antimicrobial Stewardship Program in Lebanon. Antibiotics 2022;11(5):642. Available from: https://www. ncbi.nlm.nih.gov/pmc/articles/PMC9138162/. [Cited 2022 Dec 30].
- Llewelyn MJ, Budgell EP, Laskawiec-Szkonter M, Cross ELA, Alexander R, Bond S, et al. Antibiotic review kit for hospitals (ARK-Hospital): a steppedwedge cluster-randomised controlled trial. Lancet Infect Dis. 2022;0(0). Available from: https://www.thelancet.com/journals/laninf/article/PIIS1473-3099(22)00508-4/fulltext#seccestitle170. [Cited 2022 Dec 30].
- Seaton RA, Gibbons CL, Cooper L, Malcolm W, McKinney R, Dundas S, et al. Survey of antibiotic and antifungal prescribing in patients with suspected and confirmed COVID-19 in Scottish hospitals. J Infect. 2020;81(6):952–60. Available from: https://pubmed.ncbi.nlm.nih.gov/32987097/. [Cited 2021 Oct 21].
- Khor WP, Olaoye O, D'arcy N, et al. The need for ongoing antimicrobial stewardship during the COVID-19 pandemic and actionable recommendations. Antibiotics. 2020;9:1–12.
- 45. World Health Organisation. Antimicrobial stewardship programmes in health-care facilities in low- and middle-income countries: a WHO practical toolkit. apps.who.int. World Health Organization; 2019. Available from: https://apps.who.int/iris/handle/10665/329404.
- Nathwani D, Varghese D, Stephens J, Ansari W, Martin S, Charbonneau C. Value of hospital antimicrobial stewardship programs [ASPs]: a systematic review. Antimicrob Resist Infect Control. 2019;8(1):1–3.
- English surveillance programme for antimicrobial utilisation and resistance (ESPAUR). Available from: https://assets.publishing.service.gov.uk/gover nment/uploads/system/uploads/attachment_data/file/1118310/ESPAURreport-2021-to-2022.pdf.
- Antibacterial Resistance. 2008. Available from: http://www.wales.nhs.uk/ sitesplus/documents/888/Antimicrobial%20Resistance%20in%20Wales% 202008-2017%20v1.pdf. [Cited 2023 Jan 3].
- Strama | Examples of clinical guidelines. strama.se. Available from: https:// strama.se/examples-of-clinical-guidelines/?lang=en. [Cited 2023 Jan 3].
- scheme=AGLSTERMS. AglsAgent; corporateName=Department for Health and Wellbeing; address=11 Hindmarsh Square A. Wash, Wipe, Cover Tips. www.sahealth.sa.gov.au. Available from: http://www.health.sa.gov.au/INFEC TIONCONTROL. [Cited 2023 Jan 3].
- Canadian Antimicrobial Resistance Surveillance System Report. Available from: https://www.canada.ca/content/dam/phacaspc/documents/servi ces/publications/drugs-health-products/canadian-antimicrobial-resistancesurveillance-system-report-2021/canadianantimicrobial-resistance-surve illance-system-report-2021.pdf.
- World Health Organization. Global antimicrobial resistance and use surveillance system (GLASS) report: 2022. apps.who.int. World Health Organization; 2022. Available from: https://apps.who.int/iris/handle/ 10665/364996. [Cited 2023 Jan 3].
- 53. Antimicrobial resistance surveillance in Europe 2022 2020 data. European Centre for Disease Prevention and Control. 2022. Available from: https:// www.ecdc.europa.eu/en/publications-data/antimicrobial-resistance-surve illance-europe-2022-2020-data.
- Choi S, Ahn E, Kabir R, Gautam-Goyal P, Hirschwerk D. Handshake Stewardship: Interdisciplinary Rounds as a Tool to Spread Antimicrobial Stewardship Led by Hospitalist-Pharmacist Team [Internet]. Europe PMC. 2021 [cited 2023 Jan 30]. Available from: https://europepmc.org/article/ppr/ppr277294.
- Defined Daily Dose (DDD). https://www.who.int/tools/atc-ddd-toolkit/ about-ddd.
- AMR local indicators produced by the UKHSA: https://fingertips.phe.org. uk/profile/amr-local-indicators/data.
- 57. Patel D, Ng T, Madani LS, Persell SD, Greg M, Roemer PE, et al. Antibiotic stewardship to reduce inappropriate antibiotic prescribing in integrated academic health-system urgent care clinics. Infect Control Hosp Epidemiol;1–10. Available from: https://www.cambridge.org/core/journals/ infection-control-and-hospital-epidemiology/article/abs/antibiotic-stewa rdship-to-reduce-inappropriate-antibiotic-prescribing-in-integrated-acade mic-healthsystem-urgent-care-clinics/83172198359EC3717258E3F326EF85 0A. [Cited 2022 Dec 31].

- World Health Organization. Medicines use in primary care in developing and transitional countries: fact book summarizing results from studies reported between 1990 and 2006. https://apps.who.int/iris/handle/10665/ 70032.
- Nampoothiri V, Sudhir AS, Joseph MV, et al. Mapping the Implementation of a Clinical Pharmacist-Driven Antimicrobial Stewardship Programme at a Tertiary Care Centre in South India. Antibiotics. 2021;10:220.

Publisher's Note

Springer Nature remains neutral with regard to jurisdictional claims in published maps and institutional affiliations.

Ready to submit your research? Choose BMC and benefit from:

- fast, convenient online submission
- thorough peer review by experienced researchers in your field
- rapid publication on acceptance
- support for research data, including large and complex data types
- gold Open Access which fosters wider collaboration and increased citations
- maximum visibility for your research: over 100M website views per year

At BMC, research is always in progress.

Learn more biomedcentral.com/submissions

